

Efectis Nederland BV P.O. Box 554 | 2665 ZN Bleiswijk Brandpuntlaan Zuid 16 | 2665 NZ Bleiswijk The Netherlands +31 88 3473 723 nederland@efectis.com

REPORT

Reaction to fire testing of Multilayer pouch filled with Phase **Change Material savE®HS22** Single Burning Item test according to EN 13823:2020

2022-Efectis-R001340 Report no.

Sponsor Pluss Advanced Technologies B.V.

Helftheuvelweg 11, A2 12

5222 AV 'S-HERTOGENBOSCH

THE NETHERLANDS

Prepared by Efectis Nederland BV

Author(s) G. van der Lee M.Sc.

B.R. Knottnerus B.Sc.

Project number ENL-22-000527

Date of issue November 2022

Number of pages 11



REPORT

PRODUCT IDENTIFICATION

Multilayer pouch filled with Phase Change Material savE®HS22, further referred to as 'the product'.

ABSTRACT

Determination of the reaction to fire properties of the product, when exposed to the thermal attack by a **Single Burning Item** according to EN 13823, with the objective to obtain the reaction to fire classification according to EN 13501-1.

3. DETAILS OF THE PRODUCT TESTED

3.1 INTENDED APPLICATION

The product will be used as suspended ceiling tiles.

3.2 MANUFACTURER/IMPORTER

Pluss Advanced Technologies B.V. Helftheuvelweg 11, A2 12 5222 AV 'S-HERTOGENBOSCH THE NETHERLANDS

3.3 PRODUCT DESCRIPTION

According to the sponsor the product sample is composed of:

• 8-celled multilayer pouches filled with Phase Change Material of ref. savE®HS22 of total dimensions: 30x60cm, average thickness ~2 cm, and total weight approx. 2 kg;

| • | Pouch: Multilayer thickness of approx. 118-135 µm built up as follows: | | | | | | | composite on a layers are | | | |
|---|--|--|----------|---|----|---|--|---------------------------|--|--|--|
| | 0 | | | | -, | | | | | | |
| | 0 | | | , | | | | | | | |
| | 0 | | , | | | | | | | | |
| | 0 | | - | | | | | | | | |
| | | | | | | , | | | | | |

The pouches are painted using three colours (red, black and white), with a usage of approx. 2.4-2.5 g/m².

Filling: Hydrated salt savE®HS22, solution with a melting point of 22 °C. solution wit

The product has a total thickness of ~20 mm, and a mass per unit area of approx. 11.1 kg/m².



REPORT

4. DETAILS OF THE EXAMINATION

4.1 SAMPLES

Sampling procedure The samples were submitted by the sponsor.

The specimens were prepared by Efectis.

Age At the time of receipt: no information received.

Date of receipt September 30th, 2022

4.2 SPECIMENS

Substrate used Calcium silicate board - 12 mm, non-combustible

(class A1/A2 according to EN 13238).

Specimen preparation As the pouches are of dimension 30x60cm vertical and

horizontal joints present on the short and long wings. See photographs of the SBI test at the end of the report.

4.3 CONDITIONING

Prior to the examinations, the specimens were conditioned over a period of two weeks minimum at a temperature of (23 \pm 2) °C and a relative humidity of (50 \pm 5) % according to § 4.1 of EN 13238.

4.4 EXAMINATION

Method of mounting and fixing The pouches have been knitted on the substrate and tested

without an air gap.

the performance of the test.

Harmonised Product Standard At the time of examination of the product, the sponsor was not

aware of a related existing Harmonised Product Standard.

Assessment In the end use situation the product is loosely laid on ceiling

tiles. The pouches have been knitted to the substrate in order to

be able to test them vertically. This is deemed to be representative or more critical than the end use situation.

Number of tests A total of three Single Burning Item tests, were carried out, all in

accordance with EN 13823:2020.

Date of examination: October 19th 2022

Location of examination Efectis Nederland BV, Bleiswijk, The Netherlands



REPORT

The results are given in Table 1.

Table 1: Single Burning Item classification parameter results

| Test parameter | 1 | 2 | 3 | Classification parameter | |
|-------------------------------|-----------------------------------|-----|-----|--------------------------|-----|
| FIGRA _{0.2 MJ} [W/s] | | 0 | 23 | 4 | 9 |
| FIGRA _{0.4 MJ} | [W/s] | 0 | 23 | 4 | 9 |
| THR _{600s} | [MJ] | 0.3 | 1.6 | 0.4 | 0.8 |
| LFS | {Yes, No} | No | No | No | No |
| SMOGRA | [m ² /s ²] | 0.0 | 0.0 | 0.0 | 0.0 |
| TSP _{600s} | [m ²] | 0 | 0 | 0 | 0 |
| Flaming droplets/part | | | | | |
| Flaming ≤ 10 s | {Yes, No} | No | No | No | No |
| Flaming > 10 s {Yes, No} | | No | No | No | No |

FIGRA Fire growth rate: The maximum of the quotient of heat release rate from the burning specimen and the time of its occurrence, determined during the full test period, using a THR-threshold of 0.2 MJ or 0.4 MJ and a HRRav-threshold of 3 kW.

THR_{600s} Total heat release from the burning specimen during the first 600s of exposure to the main burner

flames.

LFS Lateral flame spread over the long specimen wing.

SMOGRA Smoke growth rate: The maximum of the quotient of smoke production rate from the burning specimen

and the time of its occurrence (multiplied by 10.000), determined during the full test period, using the

TSP-threshold of 6 m² and the SPR_{av}-threshold of 0.1 m²/s.

TSP_{600s} Total smoke production from the burning specimen during the first 600s of exposure to the main burner

flames.

Observations of physical behaviour of the test specimen: during the test the pouches open up and the liquid floatd down, no flaming particles have been observed.

5. CONCLUSIONS

A formal classification is to be assessed in accordance with EN 13501-1, "Fire classification of construction products and building elements – Part 1: Classification using data from reaction to fire tests".

Graphs of Rate of Heat Release (HRR_{av}(t)), Rate of Smoke Production (SPR_{av}(t)), Total Heat release (THR(t)), Total Smoke Production (TSP(t)), FIGRA_{0.2 MJ}, FIGRA_{0.4 MJ} and SMOGRA, are presented hereafter followed by some photographs of the test setup and test results.

Remarks:

The test results relate to the behaviour of the test specimens of a product under the particular conditions of the test; they are not intended to be the sole criterion for assessing the potential fire hazard of the product in use.



REPORT

Regarding the estimated precision of the test method, the following information is given in Annex B of EN 13823.

Table B.2 — Average relative standard deviations

| | FIGRA _{0.2 MJ} | FIGRA _{0.4 MJ} | THR _{600 s} | SMOGRA | TSP _{600 s} |
|------------------------------|-------------------------|-------------------------|----------------------|--------|----------------------|
| | | | | | |
| Average (s _r /m) | 14 % | 15 % | 11 % | 15 % | 18 % |
| | | | | | |
| Average (s _R /m) | 23 % | 25 % | 21 % | 40 % | 44 % |
| | | | | | |

G. van der Lee M.Sc. Project leader Reaction to Fire B.R. Knottnerus B.Sc. Project leader Reaction to Fire



REPORT

APPENDIX: CHARTS

| Chart 1 | Rate of Heat Release (HRR _{av} (t)) [kW] |
|---------|--|
| Chart 2 | Rate of Smoke Production (SPR $_{av}(t)$) [m 2 /s] |
| Chart 3 | Total Heat release (THR(t)) [MJ] |
| Chart 4 | Total Smoke Production (TSP(t)) [m²] |
| Chart 5 | FIGRA _{0.2 MJ} [W/s] |
| Chart 6 | FIGRA _{0.4 MJ} [W/s] |
| Chart 7 | SMOGRA [m²/s²] |



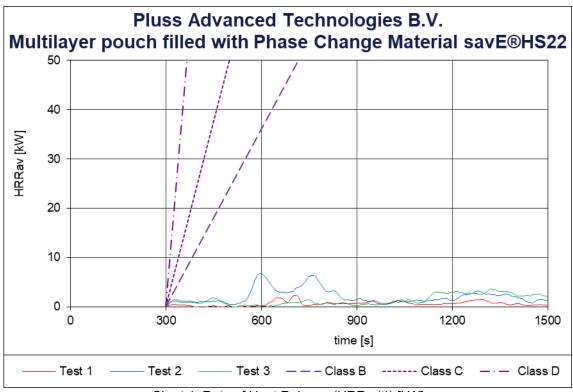


Chart 1: Rate of Heat Release (HRRav(t)) [kW]

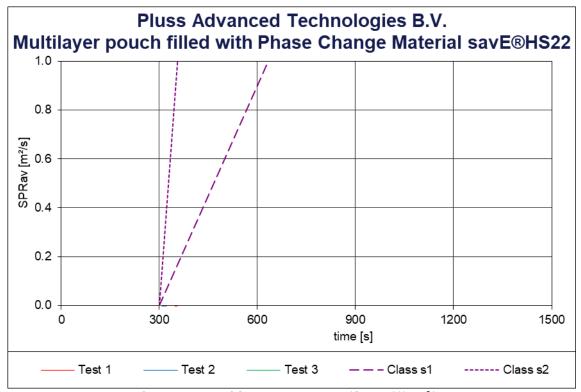


Chart 2: Rate of Smoke Production (SPR av(t)) [m²/s]



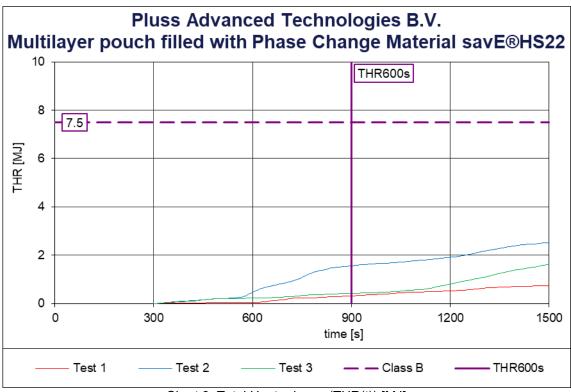


Chart 3: Total Heat release (THR(t)) [MJ]

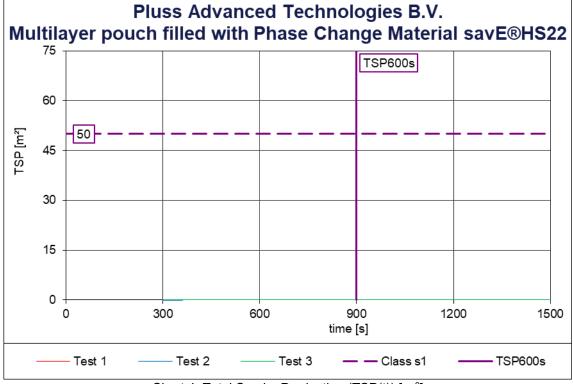


Chart 4: Total Smoke Production (TSP(t)) [m²]



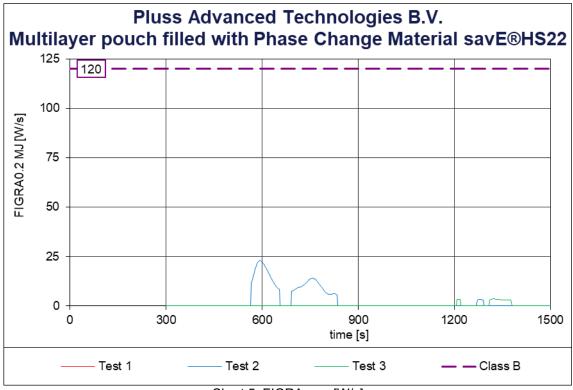


Chart 5: FIGRA_{0.2 MJ} [W/s]

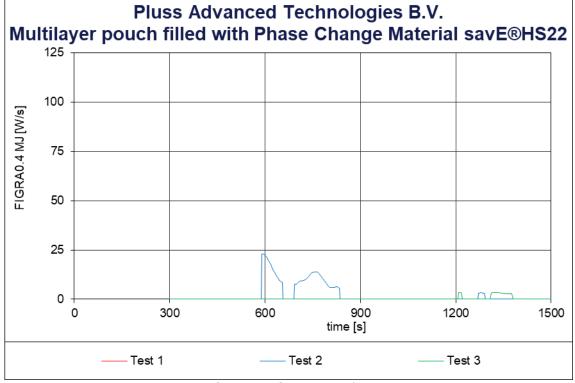


Chart 6: FIGRA_{0.4 MJ} [W/s]



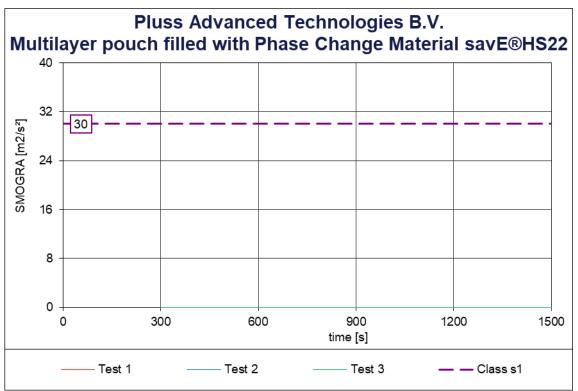


Chart 7: SMOGRA [m²/s²]



APPENDIX: PHOTOGRAPHS





Photographs 1 and 2: Specimen prior to testing





Photographs 3 and 4: Specimen after testing